CUBOX Series

JUNCTION BOXES FOR ELECTRICAL INSTALLATIONS

E

00

B

REFERENCE STANDARDS

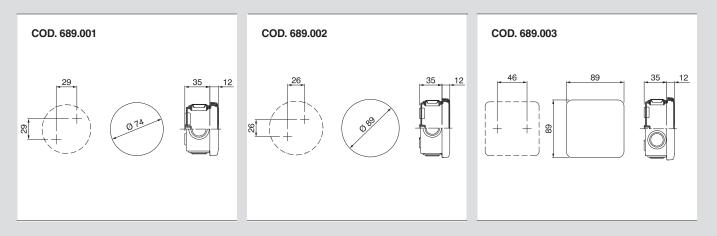
EN 60670-1

Boxes and enclosures for electrical accessories for household and similar fixed electrical installations. Part 1: general requirements.

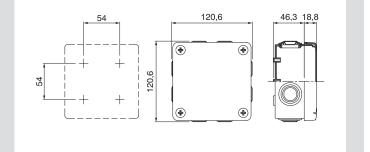
EN 60670-22

Boxes and enclosures for electrical accessories for household and similar fixed electrical installations. Part 22: particular requirements for connecting boxes and enclosures.

DIMENSIONS



COD. 689.004



VERSIONS

3	
	1

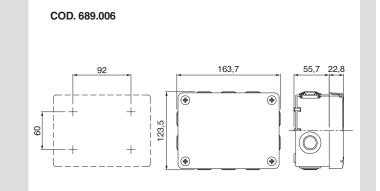
- With cable sleeve and release cover

-	With	cable	sleeve	and	1/4	turn	screw
	cover						

- With blank sides and 1/4 turn screw cover

TECHNICAL CHARACTERISTICS

Protection degree:	IP55
Operating temperature	
according to the reference standard:	-25°C +35°C
Max. operating temperature:	60°C
Glow Wire test:	650°C
Material:	Engineering plastic
IK degree at 20°C:	IK07
Cable inlets:	Cable sleeve / Blank sides
Total isulation 🗉:	Yes
Halogen free:	No
DIN rail fixing:	Yes
Colour:	Grey RAL 7035



COD. 689.205 130 104,1 49 ۵Ô A 0 0 64 $\circ \oplus$ 0 \bigcirc 0

BEHAVIOUR WITH CHEMICAL AND ATMOSPHERIC AGENTS

Saline	Acids		Bases			Solv	Mineral	UV		
solution	Concentrated	Diluted	Concentrated	Diluted	Hexane	Benzol	Acetone	Alcohol	oil	rays
Resistant	Limited Resistance	Resistant	Resistant	Resistant	Not Resistant	Not Resistant	Not Resistant	Limited Resistance	Resistant	Resistant

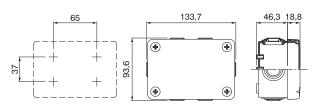
For specific substances please contact our technical service.

86

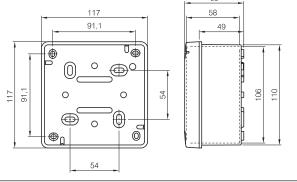
(Dimension in mm)



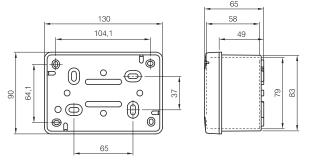
COD. 689.005



COD. 689.204



COD. 689.206





87

2.1

Ø

B

100

6

m

CUBOX Series Surface mounting junction boxes

BOX WITH CABLE SLEEVES - IP55

ENCLOSURES 2

	Dimensions (mm)	No. of inlets	For	Fixing screws	۲	- the second sec
Delegas	ø65x40	4xø23mm	PG 16	2	4/100	@ 689.001
Release cover	ø80x40	4xø23mm	PG 16	2	4/100	689.002 689.002
	80x80x40	7xø23mm	PG 16	2	4/60	689.003 689.003
0	100x100x50	7xø23mm	PG 21	4	1/48	689.004 689.004
Screw cover	120x80x50	6xø29mm	PG 21	4	1/54	689.005 689.005
	150x110x70	10xø29mm	PG 21	4	1/40	@ 689.006

BOX WITH BLANK SLEEVES - IP55

Cover	Dimensions (mm)	Fixing screws	đ	a aut
	100x100x50	2	1/40	@ 687.204
Screw cover	120x80x50	2	1/42	@ 687.205
	150x110x70	2	1/48	
(1) (1) (1)	the second second free second s			

(•) Suitable for the hinges mounting.

. .

(•) Suitable for the hinges mounting.

BOX WITH CABLE SLEEVES AND TERMINAL STRIP - IP55

		í.	1	
	_			
		Ľ	1	
C.	-			

	Dimensions (mm)	No. of inlets	For	Fixing screws	Terminal strip	Ð	
0	100x100x50	7xø23mm	PG 21	4	6 poles - 6mm ²	1/48	689.004.2
Screw cover	120x80x50	6xø29mm	PG 21	4	6 poles - 10mm ²	1/54	689.005.2
	150x110x70	10xø29mm	PG 21	4	8 poles - 16mm ²	1/40	689.006.2

ACCESSORIES

			O-
Description		5	
Sealing caps	12 pieces	10/100	654.0080

SCAME 2.1

Ø

B









